## MOEN®

#### FAUCET DESCRIPTION

- Metal construction with chrome finish
- Includes showerhead, arm, flange and diverter spout
- Includes hot and cold temperature indicators

#### OPERATION

- Six function showerhead: full, drench, massage, relax, intensify and energize
- Handle operates counterclockwise through a 270° arc with off
- at 6 o'clock and maximum hot at the 9 o'clock position. Shut off in clockwise direction
- Adjustable temperature limit stop to control maximum hot water temperature
- $\bullet$  Pressure balancing mechanism maintains selected discharge temperature to  $\pm\,3^\circ$

#### FLOW

- EP suffix models are limited to 1.75 gpm (6.6 L/min) at 80 psi CARTRIDGE
- 1222 cartridge design
- Nonmetallic/nonferrous and stainless steel materials
- Accommodates back to back installations

6-3/16"

(157mm)

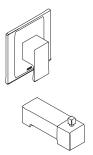
#### STANDARDS

- Third party certified to meet ASME A112.18.1/CSA B125.1 and all applicable requirements referenced therein
- EP suffix models are third party certified to WaterSense®
- ADA 🕒 for lever handle

#### WARRANTY

- Lifetime limited warranty against leaks, drips and finish defects to the original homeowner
- 10 year limited warranty when used in a multifamily installation
- 5 year limited warranty when used in a commercial installation
- Visit www.moen.com/support for complete details and limitations

# Specifications

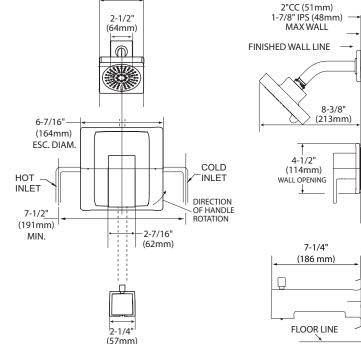


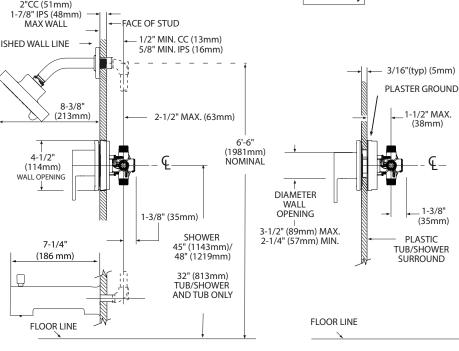
Kyvos™ POSI-TEMP® Single-Handle Tub/Shower Trim Kit

**Model:** T2781 series - valve trim only T2782EP series - shower trim T2783EP series - tub/shower trim

#### Valves: 62300, 2500 series







### **CRITICAL DIMENSIONS**

(DO NOT SCALE)

Related 00