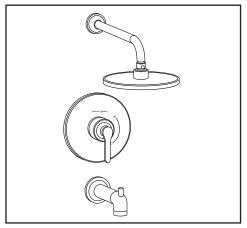


STUDIO® S PRESSURE BALANCE BATH/SHOWER FITTING



T105.508 Bath/Shower Trim Shown

MODEL NUMBER:

TRIM KIT:

- ☐ T105.508 Studio S BATH/SHOWER Trim Kit Lever Handle. LESS Valve Body.
- ☐ T105.507 Studio S SHOWER ONLY Trim Kit Lever Handle. LESS Valve Body.

For use with R110 Series Pressure Balance Valves. See reverse side for available Rough Valves.

GENERAL DESCRIPTION:

SHOWERHEAD

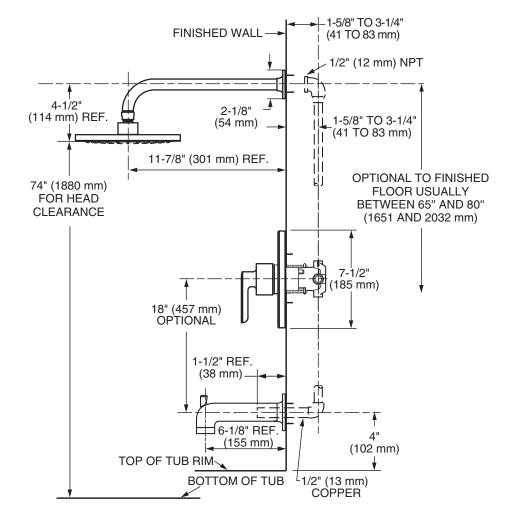
Water saving rain showerhead offers performance and water savings at a 1.8 gpm/6.8L/min. flow rate.

WALL TUB SPOUT

Metal slip-on diverter spout.

WALL VALVE TRIM

Available with metal lever handle. Metal wall escutcheon.







ADA COMPLIANT

EPA WATERSENSE®

SUGGESTED SPECIFICATION

Bath/shower filling shall feature rain showerhead with Max. 1.8 gpm/6.8L/min. flow rate. Fitting shall be: American Standard - Trim Kit Model # T105.50_.__ and Valve Body Model #R11_.

© 2017 AS America, Inc. 8/17

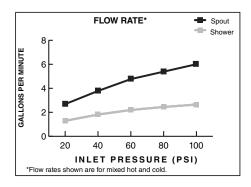


STUDIO® S IN-WALL DIVERTER VALVES

CODES AND STANDARDS

These products meet or exceed the following codes and standards:

ANSI A 117.1 ASSE 1016 ASME A112.18.1 CSA B 125.1



	* TRIM & ROUGH MUST BE ORDERED SEPARATELY.		Finish Options	
KITS *	Product		Polished Chrome	PVD Brushed Nickel
¥	Number	Description	002	295
H.	T105.508	Bath/Shower Trim Kit. Metal Lever Handle. LESS Valve Body.		
-	T105.507	Shower Only Trim Kit. Metal Lever Handle. LESS Valve Body.		

	Product Number	Description
	R111	Rough Valve Body less trim. Universal inlets/outlets.
ES	R111SS	Rough Valve Body less trim. Universal inlets/outlets with Screwdriver Stops.
LVE BODII	R110	Rough Valve Body less trim. Direct sweat inlets/outlets.
	R110SS	Rough Valve Body less trim. Direct sweat inlets/outlets with Screwdriver Stops.
	R115	Rough Valve Body less trim. Female Thread inlets/outlets.
	R115SS	Rough Valve Body less trim. Female Thread inlets/outlets with Screwdriver Stops.
\$	R117	Rough Valve Body less trim. PEX inlets/universal outlets for Crimp Ring PEX system (ASTM F1807).
ROUGH	R117SS	Rough Valve Body less trim. PEX inlets/universal outlets for Crimp Ring PEX system (ASTM F1807) with Screwdriver Stops.
	R118	Rough Valve Body less trim. PEX inlets/universal outlets for Cold Expansion PEX system (ASTM F1960).
	R118SS	Rough Valve Body less trim. PEX inlets/universal outlets for Cold Expansion PEX system (ASTM F1960) with Screwdriver Stops.
	R119	Rough Valve Body less trim. CPVC inlets/universal outlets.
	R119SS	Rough Valve Body less trim. CPVC inlets/universal outlets with Screwdriver Stops.

Meets the American Disabilities Act Guidelines and ANSI A117.1 Requirements for the physically challenged.

PART OF LIXIL