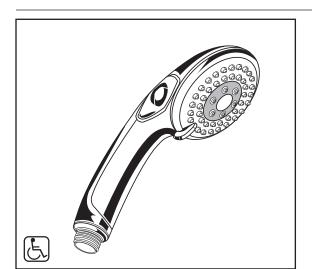
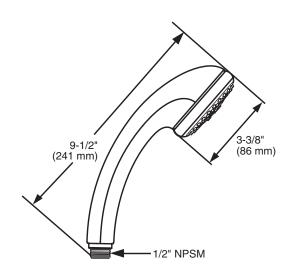


3-FUNCTION HAND SHOWER WITH PAUSE FEATURE



MODEL NUMBER:

- I660.766 3-Function Hand Shower with Pause Feature - 1.5 gpm (5.7 L/min.)
- □ 1660.767 3-Function Hand Shower with Pause Feature - 2.5 gpm (9.5 L/min.)



GENERAL DESCRIPTION:

Hand shower has pause feature on handle to provide a non-positive shut-off that reduces the flow to a trickle. 3-Function hand shower adjusts from full spray to a combination to a massage. Easy clean rubber spray nozzles. Includes pressure compensating flow regulator and check valve. Hand showers available in 2 versions (1.5 gpm/5.7 L/min and 2.5 gpm/9.5 L/min. maximum flow rate.

PRODUCT FEATURES:

Pause Feature: Non-positive shut-off button on handle reduces flow to a trickle to meet ADA requirement

Water Saving: 1.5 gpm version saves up to 40% in water usage

Pressure Compensating Flow Control Device: Provides consistent flow over a wide pressure range

Easy Clean Spray Nozzles: Allows for easy cleaning of lime and calcium build up. Rubber nozzles will not clog

SUGGESTED SPECIFICATION

Hand shower shall include a non-positive shut-off to be ADA compliant. Shall also include a permanent built-in pressure compensating control device to provide consistent flow over a wide pressure range. A check valve to prevent back flow. Fitting shall be American Standard Model # 1660.76_.___.

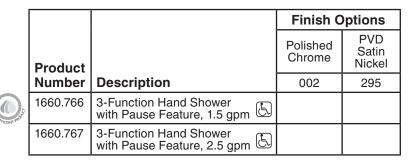
F201



CODES AND STANDARDS

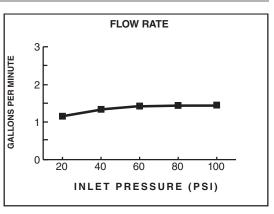
These products meet or exceed the following codes and standards:

ASME A112.18.1 CSA 125.1 ANSI A117.1

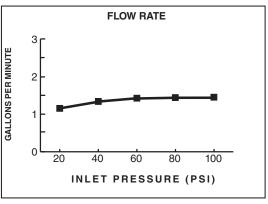


Meets the American Disabilities Act Guidelines and ANSI A117.1 Requirements for the physically challenged.

3-FUNCTION HAND SHOWER WITH PAUSE FEATURE



1660.766 - 1.5 gpm (5.7 L/min.)



1660.767 - 2.5 gpm (9.5 L/min.)

Hand Shower Accessories			Hand Shower Accessories		
Product Number	Description		Product Number	Description	
8888.035	59" Metal Shower Hose		8888.036	Fixed Wall Bracket	\bigcirc
8888.053	79" Metal Shower Hose (Chrome Only)		8888.037	Wall Supply	
1660.400	Vacuum Breaker		8888.068	Round Wall Supply	Q
1660.410	Shower Arm Diverter		8888.069	Square Wall Supply	
8888.096	Shower Arm Bracket	and a	8888.038	Wall Supply Bracket	\bigcirc